

BOARD OF SUPERVISORS AGENDA ITEM REPORT CONTRACTS / AWARDS / GRANTS

C Award C Contract C Grant

Requested Board Meeting Date: December 1, 2020

* = Mandatory, information must be provided

or Procurement Director Award \square

*Contractor/Vendor Name/Grantor (DBA):

Crown Atlantic Company LLC

*Project Title/Description:

Crown Castle Beacon Hill Site Tower License Agreement Amendment

*Purpose:

Pima County Wireless Integrated Network (PCWIN) is upgrading the network backhaul to replace existing equipment with new, state-of-the-art microwave equipment that will provide faster, more reliable service to the public safety and public service entities that use PCWIN.

The First Amendment incorrectly noted the site modifications which resulted in a fee increase and was erroneously entered into by Motorola (Vendor) and Crown Castle (Site Owner). Crown Castle argued that the First Amendment was valid but agreed to delete portions of the First Amendment that were unacceptable to PCWIN via a Second Amendment.

The Second Amendment ratifies the First Amendment and executes the Second Amendment which deletes all unacceptable portions contained in the First Amendment.

*Procurement Method:

Non-Procurement Contract. Not subject to Procurement Rules

*Program Goals/Predicted Outcomes:

To provide faster, more reliable public safety radio communications throughout Pima County.

*Public Benefit:

Faster, more reliable radio communications system for first responders and public service entities.

*Metrics Available to Measure Performance:

The upgraded PCWIN network backhaul will provide a minimum of 99.999% reliability and uptime.

*Retroactive:

No

| Contract / Award Information | <u>l</u> | | | | | |
|--|------------------------------|---------------------------------------|--|--|--|--|
| Document Type: | Department Code: | Contract Number (i.e.,15-123): | | | | |
| Commencement Date: | Termination Date: | Prior Contract Number (Synergen/CMS): | | | | |
| Expense Amount: \$* | | Revenue Amount: \$ | | | | |
| *Funding Source(s) required: | | | | | | |
| Funding from General Fund? | CYes CNo If Yes \$ | % | | | | |
| - · · | | ☐ Yes ☐ No | | | | |
| Were insurance or indemnity cl | auses modified? | ☐ Yes ☐ No | | | | |
| If Yes, attach Risk's approval | | | | | | |
| Vendor is using a Social Securi | ty Number? | Yes No | | | | |
| If Yes, attach the required form | per Administrative Procedure | 22-10. | | | | |
| Amendment / Revised Award | Information | | | | | |
| - | | Contract Number (i.e. 15-123): 20*102 | | | | |
| | | | | | | |
| | er 1, 2020 | | | | | |
| <u></u> | <u>,</u> | | | | | |
| © Expense or C Revenue | CIncrease C Decrease | | | | | |
| • | | | | | | |
| | | | | | | |
| Funding from General Fund? | CYes • No If | Yes\$% | | | | |
| Grant/Amendment Informatio | n (for grants acceptance and | awards) C Award C Amendment | | | | |
| Document Type: | Department Code: | Grant Number (i.e.,15-123): | | | | |
| Commencement Date: | Termination Date: | Amendment Number: | | | | |
| Match Amount: \$ | | Revenue Amount: \$ | | | | |
| *All Funding Source(s) requir | ed: | | | | | |
| *Match funding from General | Fund? CYes (No If | Yes \$ % | | | | |
| Amendment / Revised Award Information Document Type: CT | | | | | | |
| ontract is fully or partially funded with Federal Funds? Yes, is the Contract to a vendor or subrecipient? Vere insurance or indemnity clauses modified? Vere insurance or indemnity clauses modified? If Yes, attach Risk's approval. In Yes, attach Risk's approval. In Yes, attach the required form per Administrative Procedure 22-10. In Mendment / Revised Award Information Occument Type: CT Department Code: WIN Contract Number (i.e.,15-123): 20*102 In Mendment No: Two (2) AMS Version No: Five (5) Occument Date: December 1, 2020 New Termination Date: August 18, 2022 Prior Contract No. (Synergen/CMS): CT-IT 13*668-580 for Contract Number (i.e.,15-123): 20*102 In Expense or C Revenue C Increase C Decrease Amount This Amendment: \$ 0.0 If Yes \$ Unding Source(s) required: Prowing Source(s) required: Promining From General Fund? Cyes © No If Yes \$ % In Termination Date: Amendment Number: Amendment Number: Amendment Date: Department Code: Grant Number (i.e.,15-123): Commencement Date: Termination Date: Amendment Number: Amendment Number: Amendment Number: Amendment Number: Cyes © No If Yes \$ % In Inding Source(s) required: Intending Source(s) required: | | | | | | |
| Contact: Nicole Jennings | | | | | | |
| Department: PCWIN | | Telephone: 724-9320 | | | | |
| Department Director Signature | n/Date: | 11-4-2020 | | | | |
| Deputy County Administrator S | Signature/Date: | 11-4-2020 | | | | |
| County Administrator Signatur (Required for Board Agenda/Addendum It | | echeltung 11/4/2020 | | | | |

Pima County Wireless Integrated Network (PCWIN)

Project: Crown Castle Beacon Hill Site

Contractor: Crown Atlantic Company LLC

Contract No.: CT-WIN 20*102 (FKA CT-IT 13*0580)

Contract Amendment No.: Two (2)

Termination Date Prior Amendment: 08/19/22 Prior Amendments Amount: \$ 0.0

Termination Date This Amendment: 08/18/22 This Amendment Amount: \$ 0.0

Revised Total Amount: \$128,165.92

SECOND AMENDMENT TO GOVERNMENT ENTITY TOWER LICENSE AGREEMENT

*****CONTRACT BEGINS ON NEXT PAGE*****

Customer Contract No.: CT-WIN 20*102

Crown Site Name: BEACON HILL A03112005

Crown Business Unit: 806356 License Number: 303939 Amendment Number: 731109

Pima County Wireless Integrated Network (PCWIN)

Project: Crown Castle Beacon Hill Site

Contractor: Crown Atlantic Company

Contract No.: CT-WIN 20*102 (FKA CT-IT 13*0580)

Contract Amendment No.: [02]

SECOND AMENDMENT TO GOVERNMENT ENTITY TOWER LICENSE AGREEMENT

This Second Amendment to Government Entity Tower License Agreement (this "Amendment") is made this ______ day of _______, by and between Crown Atlantic Company LLC, a Delaware limited liability company ("Crown") and the Pima County Board of Supervisors, a political subdivision of the State of Arizona ("Customer").

WHEREAS, Crown (and/or certain of its predecessors-in-interest) and Customer (and/or certain of its predecessors-in-interest) entered into a certain Government Entity Tower License Agreement dated August 20, 2012, as may have been previously amended and/or assigned (hereinafter the "TLA"), whereby Customer leases or licenses from Crown certain space at a telecommunications facility described in the TLA (the "Site"), and

WHEREAS, on December 4, 2019, Crown and Customer entered into a certain First Amendment to Government Entity Tower License Agreement (the "First Amendment"), which First Amendment amended the TLA; and

WHEREAS, Crown and Customer desire to amend the TLA pursuant to the terms and subject to the conditions set forth herein.

NOW, THEREFORE, for good and valuable consideration, the receipt and sufficiency of which are hereby acknowledged, the parties hereto agree to be legally bound to this Amendment as follows:

- 1. Unless clear from the context in which they are used, all capitalized terms used herein shall have the same meanings ascribed to them in the TLA.
- 2. Notwithstanding the date of this Amendment, and effective as of the date of full execution of the First Amendment, Section 2 of the First Amendment shall be deemed to have been deleted in its entirety.

Customer Contract No.: CT-WIN 20*102

TT: E 853551

Prepared by: D. Ware / L. Connors

Prepared on: 4/07/2020 Revised on: 9/30/2020

SLA TLA Universal Amendment; 2/17/11

LRF Rev. #: 1 App Rev. #: 2

MLA#: 278410

Customer Contract No.: CT-WIN 20*102

Crown Site Name: BEACON HILL A03112005 Crown Business Unit: 806356

License Number: 303939 Amendment Number: 731109

3. For the avoidance of doubt, the parties wish to ratify certain information regarding the expiration dates of the current and final terms of the TLA. First, the parties acknowledge and agree that the current term of the TLA (*i.e.*, the term in effect as of the date on which this Amendment was prepared) is scheduled to expire on July 31, 2022 (the "Current Term Expiration Date"). As is set forth more fully in Section 4.2 of the TLA, the term of this TLA shall automatically extend after the Current Term Expiration Date for four (4) renewal periods of five (5) years each unless either party provides written notice to the other as specifically required by Section 4.2 of the TLA.

- 4. The parties acknowledge that Customer is making certain modifications to its space and/or equipment at the Site as described in Attachment A, attached hereto.
- 5. The descriptions of Customer's space on the tower set forth in the TLA (including, without limitation, any descriptions of Customer's space on the tower set forth in any schedules, exhibits or attachments to the TLA) are hereby amended and deleted in their entirety and replaced and superseded by and with the descriptions of Customer's space on the tower set forth in Attachment A and Attachment C, attached hereto.
- 6. The equipment descriptions and specifications with respect to Customer's tower-mounted equipment set forth in the TLA (including, without limitation, any equipment descriptions and specifications with respect to Customer's tower-mounted equipment set forth in any schedules, exhibits or attachments to the TLA) are hereby amended and deleted in their entirety and replaced and superseded by and with the equipment descriptions and specifications with respect to Customer's tower-mounted equipment set forth in Attachment A and Attachment C, attached hereto. The parties acknowledge and agree that, notwithstanding anything to the contrary herein, this Amendment does not in any way modify the equipment descriptions and specifications with respect to Customer's ground-based equipment set forth in the TLA (including, without limitation, any equipment descriptions and specifications with respect to Customer's ground-based equipment set forth in any schedules, exhibits or attachments to the TLA).
- 7. Except as expressly set forth in this Amendment, the TLA is otherwise unmodified, shall remain in full force and effect and is incorporated and restated herein as if fully set forth at length. In the event of any inconsistencies between the TLA and this Amendment, the terms of this Amendment shall control. Each reference in the TLA to itself shall be deemed to also refer to this Amendment.

[Remainder of Page Intentionally Left Blank]

Customer Contract No.: CT-WIN 20*102

TT: E 853551

Prepared by: D. Ware / L. Connors

Prepared on: 4/07/2020 Revised on: 9/30/2020

SLA TLA Universal Amendment; 2/17/11

LRF Rev. #: 1 App Rev. #: 2 MLA #: 278410

Customer Contract No.: CT-WIN 20*102

Crown Site Name: BEACON HILL A03112005

Crown Business Unit: 806356 License Number: 303939 Amendment Number: 731109

IN WITNESS WHEREOF, the parties have set forth their hand and seal as of the date indicated above.

BY CROWN:

Crown Atlantic Company LLC, a Delaware limited liability company

| By: |
|--|
| Print Name: |
| Title: |
| Execution Date: |
| |
| BY CUSTOMER: |
| Pima County Board of Supervisors, a political subdivision of the State of Arizona |
| Ву: |
| Print Name: |
| Title: Chairman, Board of Supervisors |
| Execution Date: |
| ATTEST |
| Clerk of the Board |
| CIERK OF THE BOARD |
| Date |

Customer Contract No.: CT-WIN 20*102

TT:E853551

Prepared by: D. Ware / L. Connors Prepared on: 4/07/2020

Revised on: 9/30/2020 SLA TLA Universal Amendment; 2/17/11

LRF Rev. #: 1 App Rev. #: 2 MLA #: 278410 Customer Site Name: Crown Castle Beacon Hill Site Customer Contract No.: CT-WIN 20*102

Crown Site Name: BEACON HILL A03112005

Crown Business Unit: 806356 License Number: 303939 Amendment Number: 731109

APPROVED AS TO FORM:

Deputy County Attorney

Kell Olson

Print DCA Name

10/28/2020

Date

APPROVED AS TO CONTENT:

PCWIN Executive Director

10-27-2020

Customer Contract No.: CT-WIN 20*102

TT: E 853551

Prepared by: D. Ware / L. Connors

Prepared on: 4/07/2020 Revised on: 9/30/2020

SLA TLA Universal Amendment; 2/17/11

LRF Rev. #: 1 App Rev. #: 2

MLA#: 278410

Customer Site Name: Crown Castle Beacon Hill Site Customer Contract No.: CT-WIN 20*102

Crown Site Name: BEACON HILL A03112005

Crown Business Unit: 806356 License Number: 303939

Amendment Number: 731109

ATTACHMENT A

Site Engineering Application

(SEE ATTACHED)

Customer Contract No.: CT-WIN 20*102

TT:E853551

Prepared by: D. Ware / L. Connors

Prepared on: 4/07/2020

Revised on: 9/30/2020 SLA TLA Universal Amendment; 2/17/11 LRF Rev. #: 1 App Rev. #: 2

MLA#: 278410



Order Information

Order ID

Submitted By

Original Submit Date

JDE Job Number

Revision Number

514729

Emily Greene

Feb 24 2020

602776

Orders are subject to applicable Crown Castle engineering, regulatory, zoning/planning, and priority property-owner approval. Approval conditions may result in alternative requirements for type and/or placement of equipment. Approval conditions may also lead to additional or revised engineering analysis at Crown Castle discretion and upon consent of the customer.

Site Information

Site ID

Crown Castle Structure

Structure Height (ft)

Crown Castle Site Name

806356

Α County 100.0

BEACON HILL A03112005

Crown Castle District PHX

Pima

Longitude

Structure Type

Site Address

Latitude 32° 23' 34.70"

-111° 8' 49.00"

SELF SUPPORT

10253 N Silverbell Road

Tucson, AZ 85743

Order Parameters

Who is the customer?

What do you want to do?

License Number

What is the Scope of your Order?

Plma County AZ

Are you changing a mount?

Amendment

303939

Tower Equipment

What is the scope of work?

Final Configuration: (3) antennas, (1) MW, (1) junction box, (3) feedlines

Customer

Billing Company

Billing ID Number

Billing Address

PIMA COUNTY BOARD OF

613033

3434 E 22ND ST

SUPERVISORS

ATTN: NICOLE BURDETTE

TUCSON, AZ 85713

Operating Legal Entity

Customer Site Name

PIMA COUNTY BOARD OF SUPERVISORS

Operating Legal Entity ID

613033

Customer Site Number

Customer Job Number

Customer Paymont Reference

Crown Castle Beacon Hill Site

CT-WIN 20*102 **Customer Market**

Customer Region

Customer Project Number

Project Management Vendor Crown Castle - PMV

Contacts

NAME

EMAIL

PHONE

ADDRESS

Nicole Jennins

Nicole.Jennings@pima.gov

RF Contacts

There are currently no Contacts for this order.

Configuration Review

| Δ | n | te | n | าต | s |
|---|---|----|---|----|---|
| | | 10 | | 10 | |

| MCL (ft) | ACL (ft) | TOTAL. | INSTALLED | PROPOSED | NOT INSTALLED | MANUFACTURER / MODEL | HEIGHT (in) | WIDTH (in) | DEPTH (in) | WEIGHT (lbs) |
|-------------|-------------|--------|-----------|----------|------------------|--------------------------------|----------------|---------------|---------------|-----------------|
| 20 | 20 | 1 | 1 | 0 | 0 | ANDREW / VHLP800-11 | 3 3.6 0 | 33.60 | 19.00 | 49.00 |
| 74 | 80 | 1 | 1 | 0 | 0 | AMPHENOL / BCD-80010-EDIN-1,25 | 136.00 | 2.60 | 2.60 | 27.00 |
| 98 | 105 | 2 | 2 | 0 | 0 | AMPHENOL / BCD-80010-EDIN-1.25 | 136.00 | 2.60 | 2.60 | 27.00 |

Tower Mounted Equipment

| • | | · | | ~ — ~ ~ ~ ~ ~ ~ ~ ~ ~ ~ ~ ~ ~ ~ ~ ~ ~ ~ | | | | | | | | |
|---|------|------|-------|---|----------|-----------|----------------------|---------|--------|-------|-------|--------|
| 1 | MCL | ACL. | TOTAL | INSTALLED | PROPOSED | NOT | MANUFACTURER / MODEL | TYPE | HEIGHT | WIDTH | DEPTH | WEIGHT |
| (| (ft) | (ft) | | | | INSTALLED | | | (in) | (in) | (in) | (adl) |
| | 98 | 97 | 1 | 1 | 0 | 0 | CLEARWIRE / CW | JUNCTIO | 12.00 | 12.00 | 6.00 | 2.00 |
| | | | | | | | | | | | | |

Feedlines

| MCL (ft) | ACL (ft) | TOTAL | INSTALLED | PROPOSED | NOT INSTALLED | * ** | NOMINAL SIZE (in) | NOMINAL O.D. (in) |
|-------------|-------------|-------|-----------|----------|------------------|-------------------|----------------------|----------------------|
| 20 | 20 | 1 | 0 | 1 | 0 | EUPEN / EU 90-FR | ELLIPTICAL | 1.19 |
| 74 | 80 | 1 | 1 | 0 | 0 | ANDREW / LDF5-50A | 7/8 | 1.03 |
| 98 | 105 | 1 | 1 | 0 | 0 | ANDREW / LDF5-50A | 7/8 | 1.03 |

Frequencies

| SVC TECHNOLOGY | EIRP (WATTS) | STANDARD FREQUENCY | TRANSMIT FR | EQUENCY |
|----------------|--------------|--------------------|-------------|-----------|
| MW Link | 100.00 | l. | 10.000 - | 11.700GHZ |

All Receive frequencies are approved.

Cabinets

Number of Proposed Additional Cabinets

Lease Areas

There are currently no Lease Areas for this order

Power

Do you need Crown to supply Power?

Battery Backup Required?

Equipment

Order autopopulated from LMP(Installed Config)

| Α | n | te | n | n | a | 9 |
|---|---|----|---|---|---|---|
| | | | | | | |

BOX

| MANUFACTURER / | MODEL | CENTERLINE | MUTH CUSTON MOUNT | | MOUNT ORIENTATION | STATUS |
|----------------|-----------------------------|------------------------|-----------------------|------|----------------------|-----------|
| AMPHENOL / B | ICD-80010-EDIN-1.25 | (ft) 80 | 180 SIDE A MOUN | | Upright | Installed |
| ANDREW / VHL | .P800-11 | 20 | 330 PIPE N | OUNT | Mid-Mount | Installed |
| AMPHENOL / B | CD-80010-EDIN-1.25 | 105 | 120 SIDE A MOUN | | Upright | Installed |
| AMPHENOL / B | CD-80010-EDIN-1.25 | 105 | 190 SIDE A MOUN | | Upright | Installed |
| Tower Mounted | d Equipment | | | | | |
| TYPE | MANUFACTURER / MODEL | TME CENTERLINE (ft) | LOCATED ON ANTENNA MO | = = | INT CLASS | STATUS |
| JUNCTION | CLEARWIRE / CW JUNCTION BOX | 97 | 7 Yes | | | Installed |

| F | e | e | d | li | n | e | 9 |
|---|---|---|---|----|---|---|---|
| | | | | | | | |

| TYPE | MANUFACTURER / MODEL | NOMINAL SIZE (in) | ATTACHED CENTERLINE (ft) | LENGTH (ft) | IN CONDUIT? | STATUS |
|------------|----------------------|----------------------|--------------------------------|----------------|-------------|-----------|
| COAX | ANDREW / LDF5-50A | 7/8 | 80 | 130 | No | Installed |
| COAX | ANDREW / LDF5-50A | 7/8 | 105 | 155 | No | Installed |
| ELLIPTICAL | EUPEN / EU 90-FR | ELLIPTICAL | 20 | 70 | No | Proposed |

NOTICE: Structural Analysis shall be performed in accordance with the current revision of the TIA/EIA 222 standard and applicable local building permit codes and standards. EME analysis shall be consistent with current revision of FCC/OSHA standard OETB 65. AM detuning, when required, will be performed to 47 CFR22.371. The customer is responsible for all analysis expenses. All construction drawings are subject to Crown Castle engineering approval prior to commencement of tower attachments and compound installations. Installation of equipment not conforming to approved drawings may violate the terms of the occupancy agreement and will be corrected at the customer's expense. Crown Castle requires drawings for pre-construction approval and as built drawings for physical configuration validation to be submitted as unlocked AutoCAD files (Version 2000) preferred). Because manufacturers may change equipment specifications (e.g., length, width, height, depth or weight) for a Model Number without changing the Model Number itself, the equipment specifications for such Model Number as identified herein shall be used to determine exactly which version of equipment with such Model Number is approved by Crown Castle herein. Crown Castle may include the suffix "CCIv" together with a number (indicating a version number) after a Model Number, which suffix is not part of the actual Model Number, but indicative of a known change to the equipment specifications applicable to such Model Number.

Customer Contract No.: CT-WIN 20*102

Crown Site Name: BEACON HILL A03112005

Crown Business Unit: 806356 License Number: 303939 Amendment Number: 731109

ATTACHMENT B

Site Plan

(INTENTIONALLY OMITTED)

Customer Contract No.: CT-WIN 20*102

TT:E 853551

Prepared by: D. Ware / L. Connors Prepared on: 4/07/2020

Revised on: 9/30/2020 SLA TLA Universal Amendment; 2/17/11

LRF Rev. #: 1 App Rev. #: 2

MLA#: 278410

Customer Site Name: Crown Castle Beacon Hill Site Customer Contract No.: CT-WIN 20*102

Crown Site Name: BEACON HILL A03112005 Crown Business Unit: 806356

License Number: 303939 Amendment Number: 731109

ATTACHMENT C

Level Drawing

(SEE ATTACHED)

Customer Contract No.: CT-WIN 20*102

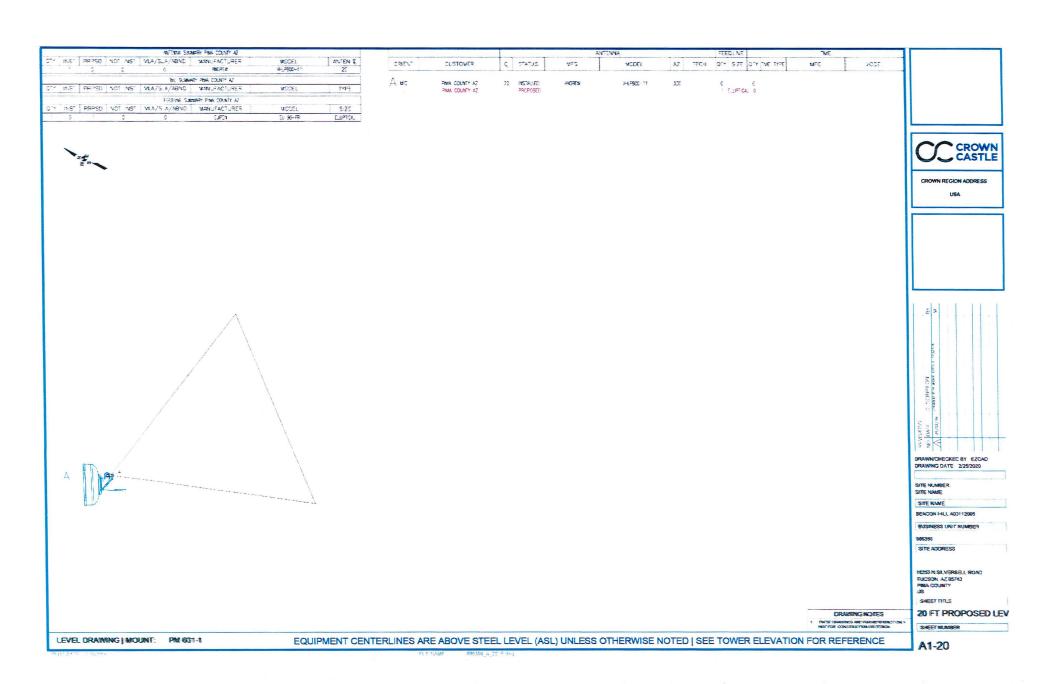
TT: E 853551

Prepared by: D. Ware / L. Connors

Prepared on: 4/07/2020

Revised on: 9/30/2020 SLA TLA Universal Amendment; 2/17/11

LRF Rev. #: 1 App Rev. #: 2 MLA#: 278410



| ANTENNA SUBBIRTY PIECA COUNTY AZ | | | | ANTENNA. | | FEEDLNE | TWE | 11 |
|--|-----------------|----------------------|----------|---------------------|---------|----------------------|-----------|---|
| INST PEPSO NOTING MLA/SLA/ABNO MANUFACTURER MODEL AVIEN Q | CRIENT CUSTO | OWER C STATUS | WFG | ALCIDET | AZ TECH | DTY SZE OTY THE TYPE | MFC VOIE. | |
| - 1 0 9 MFERO 800-8000-12%-125 80 | | 1 1 | 1 | 1 | | | | |
| BST PRPSD NOT NIST MLA/SLA/ABND MINUFACTURER MICCEL TYPE | A .e Press cost | UNITY AZ 80 PMSTALED | #MPHENON | 809-80010-F3th-1.25 | 180 | 1 7/8 C | | |
| | | | | | | | | |
| FEERING SUBSINY PMA COUNTY AZ INST PRPSD NOT INST VLAYS A/ABND MANUTACTURER MODEL SZE | | | | | | | | |
| 1 0 0 0 MSRSW 1075-504 7/8 | | | | | | | | |
| | | | | | | | | |
| | | | | | | | | |
| | | | | | | | | CC CROW CASTL |
| Tag . | | | | | | | | CASTI |
| 3 n | | | | | | | | |
| | | | | | | | | CROWN REGION ADDRESS |
| | | | | | | | | |
| | | | | | | | | USA |
| | | | | | | | | |
| | | | | | | | | |
| | | | | | | | | |
| | | | | | | | | |
| | | | | | | | | |
| | | | | | | | | |
| | | | | | | | | II |
| | | | | | | | | II |
| | | | | | | | | |
| | | | | | | | | |
| | | | | | | | | 2 2 |
| | | | | | | | | |
| | | | | | | | | |
| | | | | | | | | |
| | | | | | | | | Ē |
| | | | | | | | | E |
| | | | | | | | | 2000 |
| \wedge | | | | | | | | SCRPTON BRITTON ASSET |
| | | | | | | | | <u>a</u> <u>E</u> |
| | | | | | | | | SCR |
| | | | | | | | | 2.5 |
| | | | | | | | | 2 8 |
| | | | | | | | | 0.058 3A67 3A9474 |
| | | | | | | | | Revis |
| | | | | | | | | |
| The second second second | | | | | | | | DRAWINGHEOKED BY: EZO/ DRAWING DATE: 2/25/2020 |
| | | | | | | | | UMARING UNIE: 2/25/2020 |
| | | | | | | | | SITE NUMBER |
| | | | | | | | | SITE NAME |
| ^ | | | | | | | | SITE NAME |
| W. Carlotte and Ca | | | | | | | | BEACON HILL AND 12005 |
| | | | | | | | | |
| | | | | | | | | BUSINESS UNIT NUMBER |
| | | | | | | | | 906356 |
| | | | | | | | | SITE ADDRESS |
| | | | | | | | | |
| | | | | | | | | DE255 N SILVERBER ROAD |
| | | | | | | | | TUCSON AZ BEAG |
| | | | | | | | | PRISA COUNTY US |
| | | | | | | | | SMEET TITLE |
| | | | | | | | | SHEET HILLS |

LEVEL DRAWING | MOUNT: SO 306-1

EQUIPMENT CENTERLINES ARE ABOVE STEEL LEVEL (ASL) UNLESS OTHERWISE NOTED | SEE TOWER ELEVATION FOR REFERENCE

SHEET MUMBER

A1-74

| | | | | ANTERNA EUR | AND THAT COMP AND | | |
|-----|------|--------|----------|---------------|--------------------|--------------------|---------------|
| 074 | 185 | SESSE. | VOT NST | VILA/SLA/ABND | MANUFACTURER | WOCEL | ANTEN E |
| 2 | 2 | | 0 | ç | 24F413 | 309-80010-E7N-1.25 | 195 |
| | | | | b€ 9.m= | er am count at | | |
| OTY | ING | PR950 | YOT YS | WLA/SLA/ABNO | MANUFACTURER | MODEL | LAbE |
| 1 | • | 2 | 5 | C | CHARMS: | CB UNCLUBER | PICHER |
| | | | | FEEGINE SON | WARM POR COURTY AZ | | |
| 0.4 | INST | PRPSD. | NOT INST | WLA/SLA/ABND | MANUFACTURER | MODEL | SIZE |
| | - | - | 0 | 0 | 神野です | _D 5-504 | 3/1 |

| | | | | | ANTENNA | | | FEE | DINE | | | THE. | |
|--------|----------------|-----|---------|-------|--------------------|-----|------|-----|------|-----------------|----------|--------|--------------|
| CRIENT | CUSTOWER | Ç | STATUS | 39FS | ACCET | 27 | TECH | 97℃ | S 75 | or _Y | THE TYPE | WEG | WODE. |
| Αø | Para COLARY AZ | 105 | MSTALED | METO. | 800 80010-13N-135 | 120 | | 1 | 7/8 | 1 | NOMEON | CERPRE | CO LINCTVECT |
| ВЭ | PIMA COLUMN AZ | 105 | MSTA1F0 | 那一顿 | 809-80010-FBN-1.25 | 190 | | c | | 6 | | | |



| PEVIS:ONS NO. IDATE | SESCRIPTION | ě |
|------------------------|-------------------------------|----|
| 0.0 | THATTO ICA ASKA CHEET THISTOR | 35 |
| | | |
| | | |
| | | |
| | | |
| | | |
| | | |

DRAWN'CHECKED BY: EZCAD DRAWING DATE: 2/25/2020

SITE NUMBER:

SITE NAME

BEACON HILL ADSI 12005

BUSINESS UNIT NUMBER 306396

SITE ADDRESS

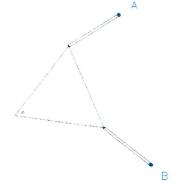
TIEZSS N SILVERBEJL ROMO TUCSON AZ 85/43 PIMA COUNTY US

SHEET TITLE 98 FT PROPOSED LEV

SHEETNUMBER

A1-98

ORAMING NOTES THEST OF MUNICIPAL RESTRICT ONLY INST FOR CONSTRUCTION OF STREET



EQUIPMENT CENTERLINES ARE ABOVE STEEL LEVEL (ASL) UNLESS OTHERWISE NOTED | SEE TOWER ELEVATION FOR REFERENCE

LEVEL DRAWING | MOUNT: SO 306-1

Customer Site Name: Beacon Customer Site ID: N/A

Crown Site Name: BEACON HILL A03112005

Crown Business Unit: 806356 License Number: 303939 Amendment Number: 723221

FIRST AMENDMENT TO GOVERNMENT ENTITY TOWER LICENSE AGREEMENT

This First Amendment to Government Entity Tower License Agreement (this "Amendment") is made this 4 day of December , 2019, by and between Crown Atlantic Company LLC, a Delaware limited liability company ("Crown") and Pima County, a political subdivision of the State of Arizona ("Customer").

WHEREAS, Crown (and/or certain of its predecessors-in-interest) and Customer (and/or certain of its predecessors-in-interest) entered into a certain Government Entity Tower License Agreement dated August 20, 2012, as may have been previously amended and/or assigned (hereinafter the "TLA"), whereby Customer leases or licenses from Crown certain space at a telecommunications facility described in the TLA (the "Site"), and

WHEREAS, Crown and Customer desire to amend the TLA pursuant to the terms and subject to the conditions set forth herein.

NOW, THEREFORE, for good and valuable consideration, the receipt and sufficiency of which are hereby acknowledged, the parties hereto agree to be legally bound to this Amendment as follows:

- 1. Unless clear from the context in which they are used, all capitalized terms used herein shall have the same meanings ascribed to them in the TLA.
- 2. The monthly fee due under the TLA shall increase by Two Hundred Seventy-Five and 00/100 Dollars (\$275.00) on the earlier of: i) the first (1st) day of the month following Crown's issuance of written notice to proceed with the modification of Customer's equipment at the Site, or ii) December 31, 2019.
- 3. The parties acknowledge that Customer is making certain modifications to its space and/or equipment at the Site as described in Attachment A, attached hereto.
- 4. The descriptions of Customer's space on the tower set forth in the TLA (including, without limitation, any descriptions of Customer's space on the tower set forth in any schedules, exhibits or attachments to the TLA) are hereby amended and deleted in their entirety and replaced and superseded by and with the descriptions of Customer's space on the tower set forth in Attachment A and Attachment C, attached hereto.
- 5. The equipment descriptions and specifications with respect to Customer's tower-mounted equipment set forth in the TLA (including, without limitation, any equipment descriptions and specifications with respect to Customer's tower-mounted equipment set forth in any schedules, exhibits or attachments to the TLA) are hereby amended and deleted in their entirety and replaced and superseded by and with the equipment descriptions and specifications with respect to Customer's tower-mounted

TT: E 853551

Prepared by: L. Connors Prepared on: 11/08/2019

Revised on:

SLA TLA Universal Amendment; 2/17/11

LRF Rev. #: 1

App Rev. #: 0

Customer Site Name: Beacon Customer Site ID: N/A

Crown Site Name: BEACON HILL A03112005

Crown Business Unit: 806356 License Number: 303939 Amendment Number: 723221

equipment set forth in Attachment A and Attachment C, attached hereto. The parties acknowledge and agree that, notwithstanding anything to the contrary herein, this Amendment does not in any way modify the equipment descriptions and specifications with respect to Customer's ground-based equipment set forth in the TLA (including, without limitation, any equipment descriptions and specifications with respect to Customer's ground-based equipment set forth in any schedules, exhibits or attachments to the TLA).

6. Except as expressly set forth in this Amendment, the TLA is otherwise unmodified, shall remain in full force and effect and is incorporated and restated herein as if fully set forth at length. In the event of any inconsistencies between the TLA and this Amendment, the terms of this Amendment shall control. Each reference in the TLA to itself shall be deemed to also refer to this Amendment.

[Remainder of Page Intentionally Left Blank]

TT: E 853551

Prepared by: L. Connors Prepared on: 11/08/2019

Revised on:

SLA TLA Universal Amendment; 2/17/11

Customer Site Name: Beacon Customer Site ID: N/A

Crown Site Name: BEACON HILL A03112005

Crown Business Unit: 806356 License Number: 303939 Amendment Number: 723221

IN WITNESS WHEREOF, the parties have set forth their hand and seal as of the date indicated above.

CROWN:

Crown Atlantic Company LLC, a Delaware limited liability company

By:

ርዝየባኝtine Morgan at Crown Castle Print Name:

Title:

Manager, Contract Development

Execution Date:

12/4/2019 | 7:05:06 AM EST

CUSTOMER:

Pima County, AZ, a political subdivision of the State of Arizona

By:

Print Name: 2076A0D40F97416hus Gilchrist

Title:

ΡМ

Execution Date:

12/4/2019 | 1:05:03 AM EST

Customer Site Name: Beacon Customer Site ID: N/A

Crown Site Name: BEACON HILL A03112005

Crown Business Unit: 806356 License Number: 303939 Amendment Number: 723221

ATTACHMENT A

Site Engineering Application

(See attached approved Site Engineering Application)

TT: E 853551 Prepared by: L. Connors Prepared on: 11/08/2019

Revised on:

SLA TLA Universal Amendment; 2/17/11

LRF Rev. #: 1 App Rev. #: 0



Order Information

Order ID

Submitted By

Original Submit Date

JDE Job Number

Revision Number

504528

Emily Greene

Sep 19 2019

589783

0

Orders are subject to applicable Crown Castle engineering, regulatory, zoning/planning, and priority property-owner approval. Approval conditions may result in alternative requirements for type and/or placement of equipment. Approval conditions may also lead to additional or revised engineering analysis at Crown Castle discretion and upon consent of the customer.

Site Information

Site ID

Crown Castle Structure

Structure Height (ft)

Crown Castle Site Name

806356

100.0

BEACON HILL A03112005

Crown Castle District

County

Pima

PHX Latitude

Longitude

Structure Type

Site Address

32" 23' 34.70"

-111° 8' 49.00"

SELF SUPPORT

10253 N Silverbell Road

Tucson, AZ 85743

Order Parameters

Who is the customer?

What do you want to do?

License Number

What is the Scope of your Order?

Pima County AZ

Amendment

303939

Tower Equipment

Are you changing a mount?

What is the scope of work?

Pima County proposes to remove existing MWs and feedlines, add (4) MWs, and (4)

feedlines

Customer

Billing Company

Billing ID Number

Billing Address

Pima County, AZ

3434 E 22ND STREET ATTN NICOLE BURDETTE

TUCSON, AZ 85713

Operating Legal Entity

Operating Legal Entity ID

Pima County, AZ Customer Site Name 613033

613033

Customer Site Number

Customer Job Number

Customer Payment Reference

Beacon

Customer Project Number

Customer Region

Project Management Vendor

Customer Market

Crown Castle - PMV

NAME

EMAIL

PHONE

ADDRESS

Chuck Gilchrist

Contacts

chuck.gilchrist@motorolasolutions.com

RF Contacts

There are currently no Contacts for this order.

Configuration Review

| Ante | enna | S | | | | | | | | | | |
|------|-------------|--------|-----------|----------|------------------|--------------------------------|-----------------|----------------|---------------|----------------|--------------------|-----------|
| | ACL (ft) | TOTAL | INSTALLED | PROPOSED | NOT INSTALLED | MANUFACTURER / MODEL | | HEIGHT (in) | WIDTH (in) | DEPTH (in) | WEIGHT (lbs) | |
| 15 | 15 | 1 | 0 | 1 | 0 | COMMSCOPE / VHLPX4-11V | V | 49.30 | 49.30 | 27.40 | 88.00 | |
| 18 | . 18 | 1 | 0 | 1 | .0 | COMMSCOPE / VHLPX800-1 | 1 | 33.60 | 33.60 | 19.00 | 49.00 | |
| 20 | 20 | 1 | 0 | 1 | 0 | COMMSCOPE / VHLP800-11 | | 33.60 | 33.60 | 19.00 | 49.00 | |
| 57 | 56 | 1. | 0 | 1 | 0 | COMMSCOPE / VHLP800-11 | 1 | 33.60 | 33.60 | 19.00 | 49.00 | |
| 74 | 80 | 1, | 1 | 0 | 0 | AMPHENOL / BCD-80010-ED | IN-1.25 | 136.00 | 2.60 | 2.60 | 27.00 | |
| 98 | 105 | 2 | 2 | 0 | 0 | AMPHENOL / BCD-80010-ED | IN-1.25 | 136.00 | 2.60 | 2.60 | 27.00 | |
| Tow | er M | ounted | d Equipme | ent | | | | | | | | |
| | ACL (ft) | - | INSTALLED | PROPOSED | NOT INSTALLED | MANUFACTURER / MODEL | – | HEIGHT (in) | WIDTH (in) | DEPTH (in) | WEIGHT (ibs) | |
| 57 | 50 | 2 | 2 | 0 | 0 | CERAGON / FIBEAIR RFU-C | BASE STATION | 7.87 | 7.87 | 3.35 | 9.00 | • |
| 98 | 97 | 1 | 1 | 0 | 0 | CLEARWIRE / CW JUNCTION BOX | JUNCTION BOX | 12.00 | 12.00 | 6.00 | 2.00 | |
| Fee | dline | S | | | | | | | | | | |
| | ACL (ft) | TOTAL | INSTALLED | PROPOSED | NOT INSTALLED | MANUFACTURER / MODEL | | | | NOMINA (in) | L SIZE NOM (in) | INAL O.D. |
| 15 | 15 | 1 | 0 | 1 | 0 | ANDREW / EWP90 | | | | ELLIPT | ICAL | 1.28 |
| 18 | 18 | 1 | 0 | 1 | 0 | ANDREW / EWP90 | | | | ELLIPT | ICAL | 1.28 |
| 20 | 20 | 1 | 0 | 1 | 0 | EUPEN / EU 90-FR | | | | ELLIPT | ICAL | 1.19 |
| 57 | 56 | 1 | 0 | 1 | 0 | EUPEN / EU 90-FR | | | | ELLIPT | ICAL | 1.19 |
| 74 | 80 | 1 | . 1 | 0 | 0. | ANDREW / LDF5-50A | | | | | 7/8 | 1.03 |

Frequencies

98 105

SVC TECHNOLOGY EIRP (WATTS) STANDARD FREQUENCY TRANSMIT FREQUENCY

MW Link 100.00 11.700GHZ

0:ANDREW / LDF5-50A

All Receive frequencies are approved.

2

2:

0

Cabinets

Number of Proposed Additional Cabinets

0

Lease Areas

There are currently no Lease Areas for this order

Power

Do you need Crown to supply Power?

No

Battery Backup Required?

No

7/8

1.03

Equipment

Order autopopulated from LMP(Installed Config)

| Antennas | | | | | | | |
|-----------------|-----------------------------|----------------------------------|--------|---------------------|------|----------------------|-----------|
| MANUFACTURER / | MODEL | ANTENNA A. CENTERLINE (ft) | ZIMUTH | CUSTOME MOUNT C | | MOUNT ORIENTATION | STATUS |
| AMPHENOL / E | 3CD-80010-EDIN-1.25 | 80 | 180 | SIDE AF | | Upright | Installed |
| AMPHENOL / E | 3CD-80010-EDIN-1.25 | 105 | 120 | SIDE AF MOUNT | | Upright | Installed |
| AMPHENOL / E | BCD-80010-EDIN-1.25 | 105 | 190 | SIDE AF | | Upright | Installed |
| COMMSCOPE | / VHLPX4-11W | 15 | 82 | PIPE MO | TNUC | Mid-Mount | Proposed |
| COMMSCOPE | / VHLPX800-11 | 18 ⁻ | 130 | PIPE MO | TNUC | Mid-Mount | Proposed |
| COMMSCOPE | / VHLP800-11 | 20 | 318 | PIPE MO | TNUC | Mid-Mount | Proposed |
| COMMSCOPE | / VHLP800-11 | 56 | 131 | PIPE MO | TNUC | Mid-Mount | Proposed |
| Tower Mounte | d Equipment | | | | | | |
| TYPE | MANUFACTURER / MODEL | TME CENTERLIN (ft) | | ATED ON ENNA MOU | | NT CLASS | STATUS |
| JUNCTION BOX | CLEARWIRE / CW JUNCTION BOX | 9 | 7 Yes | | | | Installed |
| BASE STATION | CERAGON / FIBEAIR RFU-C | 5 | 0 Yes | | | | Installed |
| BASE STATION | CERAGON / FIBEAIR RFU-C | 5 | 0 Yes | | | | Installed |
| Feedlines | | | | | | | |
| TYPE | , MANUFACTURER / MODEL | NOMINAL SI (in) | | ACHED ITERLINE | | IN CONDUIT? | STATUS |
| COAX | ANDREW / LDF5-50A | 7 | 7/8 | 80 | 130 | No | Installed |
| COAX | ANDREW / LDF5-50A | 7 | 7/8 | 105 | 155 | No | Installed |
| COAX | ANDREW / LDF5-50A | 7 | 7/8 | 105 | 155 | No | Installed |
| ELLIPTICAL | EUPEN / EU 90-FR | ELLIPTIC | AL | 20 | 70 | No | Proposed |
| ELLIPTICAL | EUPEN / EU 90-FR | ELLIPTICA | AL | 56 | 106 | No | Proposed |
| ELLIPTICAL | ANDREW / EWP90 | ELLIPTICA | AL | 15 | 65 | No | Proposed |
| ELLIPTICAL | ANDREW / EWP90 | ELLIPTICA | AL. | 18 | 68 | No | Proposed |

NOTICE: Structural Analysis shall be performed in accordance with the current revision of the TIA/EIA 222 standard and applicable local building permit codes and standards. EME analysis shall be consistent with current revision of FCC/OSHA standard OETB 65. AM detuning, when required, will be performed to 47 CFR22.371. The customer is responsible for all analysis expenses. All construction drawings are subject to Crown Castle engineering approval prior to commencement of tower attachments and compound installations. Installation of equipment not conforming to approved drawings may violate the terms of the occupancy agreement and will be corrected at the customer's expense. Crown Castle requires drawings for pre-construction approval and as built drawings for physical configuration validation to be submitted as unlocked AutoCAD files (Version 2000i preferred). Because manufacturers may change equipment specifications (e.g., length, width, height, depth or weight) for a Model Number without changing the Model Number itself, the equipment specifications for such Model Number as identified herein shall be used to determine exactly which version of equipment with such Model Number is approved by Crown Castle herein. Crown Castle may include the suffix "CCIv" together with a number (indicating a version number) after a Model Number, which suffix is not part of the actual Model Number, but indicative of a known change to the equipment specifications applicable to such Model Number.

Customer Site Name: Beacon Customer Site ID: N/A

Crown Site Name: BEACON HILL A03112005

Crown Business Unit: 806356 License Number: 303939 Amendment Number: 723221

ATTACHMENT B

Site Plan

(INTENTIONALLY OMITTED)

TT: E 853551

Prepared by: L. Connors Prepared on: 11/08/2019

Revised on:

SLA TLA Universal Amendment; 2/17/11

Customer Site Name: Beacon Customer Site ID: N/A

Crown Site Name: BEACON HILL A03112005

Crown Business Unit: 806356 License Number: 303939 Amendment Number: 723221

ATTACHMENT C

Level Drawing

(See attached CAD-Generated Level Drawing)

TT: E 853551

Prepared by: L. Connors Prepared on: 11/08/2019

Revised on:

SLA TLA Universal Amendment; 2/17/11

LRF Rev. #: 1 App Rev. #: 0

| ocuSign En | velape ID: 24 | A5FEB3-C135-4 | 18E-8119-82C5E4F17 | A90 ANTENNA SUM | MARY PIMA COUNTY AZ | | |
|------------|---------------|---------------|--------------------|-----------------|----------------------|------------|------------|
| QTY | INST | PRPSD | NOT INST | MLA/SLA/ABND | MANUFACTURER | MODEL | ANTEN Q |
| 1 | 0 | 1 | 0 | 0 | COMMSCOPE | VHLPX4-11W | 15 |
| | | | | TME SUMMA | RY PIMA COUNTY AZ | | |
| QTY | INST | PRPSD | NOT INST | MLA/SLA/ABND | MANUFACTURER | MODEL | TYPE |
| | | | | FEEDLINE SUM | IMARY PIMA COUNTY AZ | | |
| QTY | INST | PRPSD | NOT INST | MLA/SLA/ABND | MANUFACTURER | MODEL | SIZE |
| 1 | 0 | 1 | 0 | 0 | ANDREW | FWP90 | FLLIPTICAL |

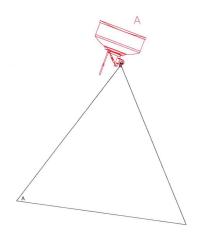
| | | | ANTENNA | | | | | | DLINE | TME | | | |
|--------|----------|----|---------|-----|-------|----|------|-----|-------|-----|----------|-----|-------|
| ORIENT | CUSTOMER | Ę. | STATUS | MFG | MODEL | AZ | TECH | QTY | SIZE | QTY | TME TYPE | MFG | MODEL |
| ۸ . | | | | | | | | | | | | | |

VHLPX4-11W 82 1 ELLIPTICAL 0 OPERATING LEGAL ENTITY: PIMA COUNTY

CROWN CASTLE

CROWN REGION ADDRESS

USA



× ⊠ DRAWN/CHECKED BY: EZCAD DRAWING DATE: 9/20/2019

SITE NUMBER: SITE NAME:

SITE NAME

BEACON HILL A03112005

BUSINESS UNIT NUMBER

SITE ADDRESS

10253 N SILVERBELL ROAD TUCSON, AZ 85743 PIMA COUNTY US

SHEET TITLE

DRAWING NOTES

15 FT PROPOSED LEVI

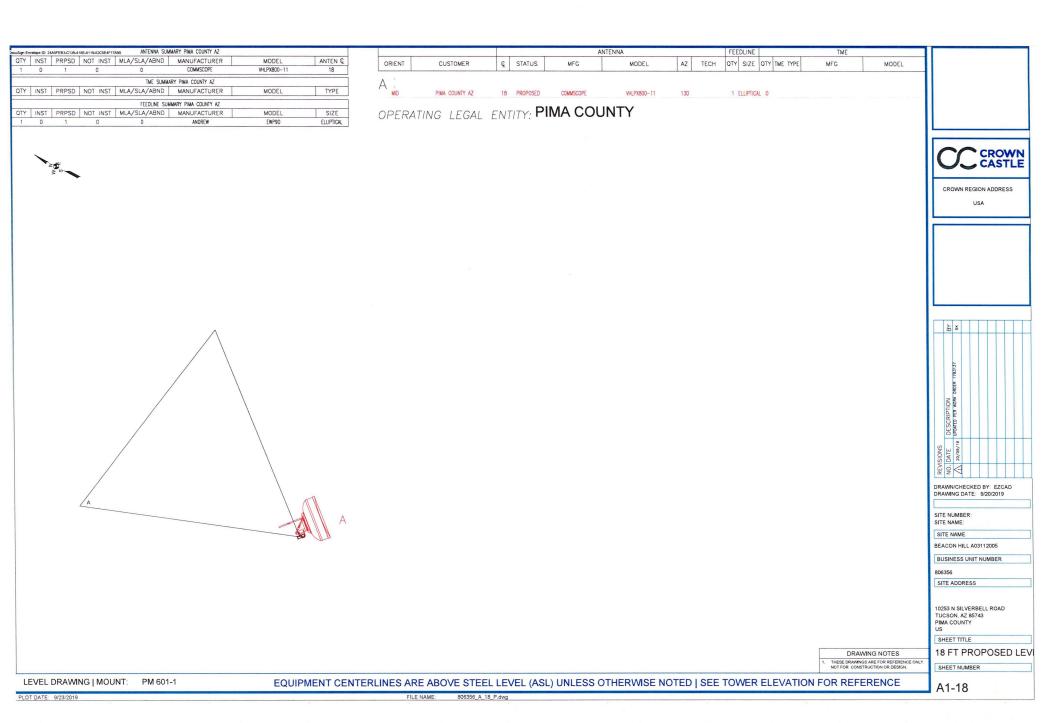
SHEET NUMBER

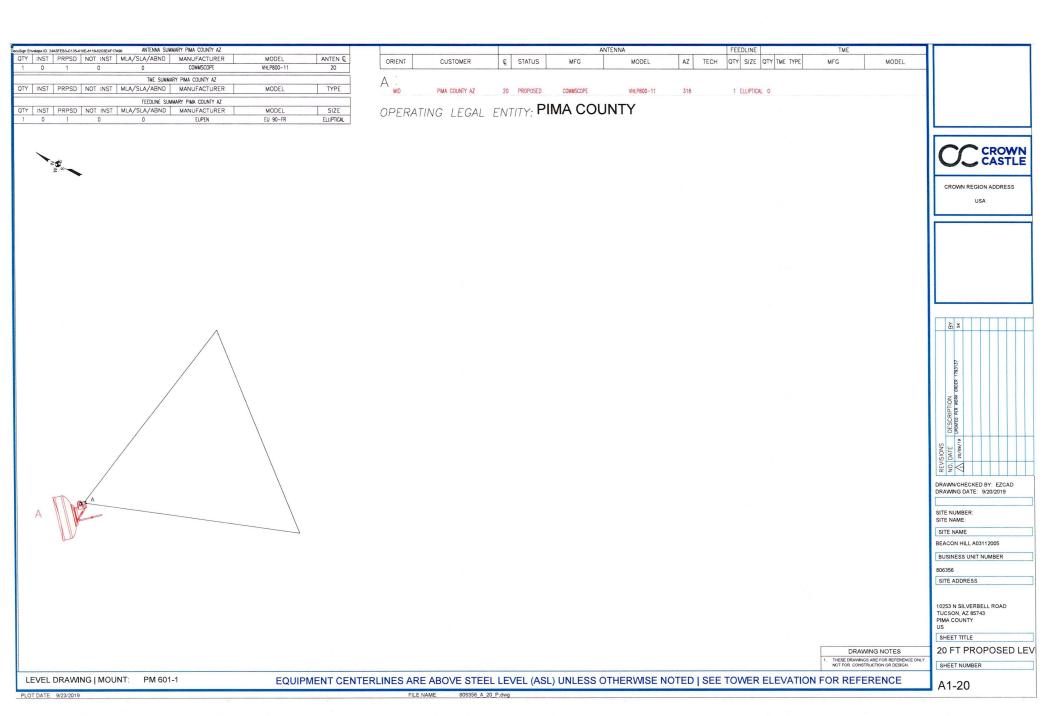
A1-15

LEVEL DRAWING | MOUNT: PM 601-1

PLOT DATE: 9/23/2019

EQUIPMENT CENTERLINES ARE ABOVE STEEL LEVEL (ASL) UNLESS OTHERWISE NOTED | SEE TOWER ELEVATION FOR REFERENCE



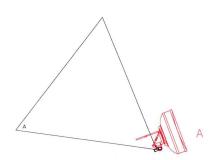


| locuSign Err | velape ID: 24 | A5FEB3-C135-4 | 18E-8119-82C5E4F17 | ASO ANTENNA SUM | MARY PIMA COUNTY AZ | | |
|--------------|---------------|---------------|--------------------|-----------------|---------------------|---------------|------------|
| QTY | INST | PRPSD | NOT INST | MLA/SLA/ABND | MANUFACTURER | MODEL | ANTEN € |
| 1 | 0 | 1 | 0 | 0 | COMMSCOPE | VHLP800-11 | 56 |
| | | | | TME SUMMA | RY PIMA COUNTY AZ | | |
| QTY | INST | PRPSD | NOT INST | MLA/SLA/ABND | MANUFACTURER | MODEL | TYPE |
| 2 | 2 | 0 | 0 | 0 | CERAGON | FIBEAIR RFU-C | BASESTN |
| | | | | FEEDLINE SUM | MARY PIMA COUNTY AZ | | |
| QTY | INST | PRPSD | NOT INST | MLA/SLA/ABND | MANUFACTURER | MODEL | SIZE |
| 1 | 0 | 1 | 0 | 0 | EUPEN | EU 90-FR | ELLIPTICAL |

| | | | | IA. | NTENNA | | | FEE | DLINE | | | TME | |
|--------|----------------------------------|--------|--------------------|-----------|------------|-----|------|-----|-----------|----------|----------|---------|---------------|
| ORIENT | CUSTOMER | Ę | STATUS | MFG | MODEL | AZ | TECH | QTY | SIZE | QTY | TME TYPE | MFG | MODEL |
| A . | PIMA COUNTY AZ PIMA COUNTY AZ | 56 | INSTALLED PROPOSED | COMMSCOPE | VHLP800-11 | 131 | | 0 | ELLIPTICA | 2 L 0 | BASESTN | CERAGON | FIBEAIR RFU-C |
| ٥٥٢٥ | ATINIC LECAL | E N 17 | TTV. PI | MA COL | INTY | | | | | | | | |

OPERATING LEGAL ENTITY: PINIA COUNTY





DRAWN/CHECKED BY: EZCAD DRAWING DATE: 9/20/2019 SITE NUMBER: SITE NAME: SITE NAME BEACON HILL A03112005 BUSINESS UNIT NUMBER 806356 SITE ADDRESS

CROWN

CROWN REGION ADDRESS USA

DRAWING NOTES THESE DRAWINGS ARE FOR REFERENCE ONLY NOT FOR CONSTRUCTION OR DESIGN.

A1-57

SHEET TITLE

LEVEL DRAWING | MOUNT: PM 601-1

EQUIPMENT CENTERLINES ARE ABOVE STEEL LEVEL (ASL) UNLESS OTHERWISE NOTED | SEE TOWER ELEVATION FOR REFERENCE

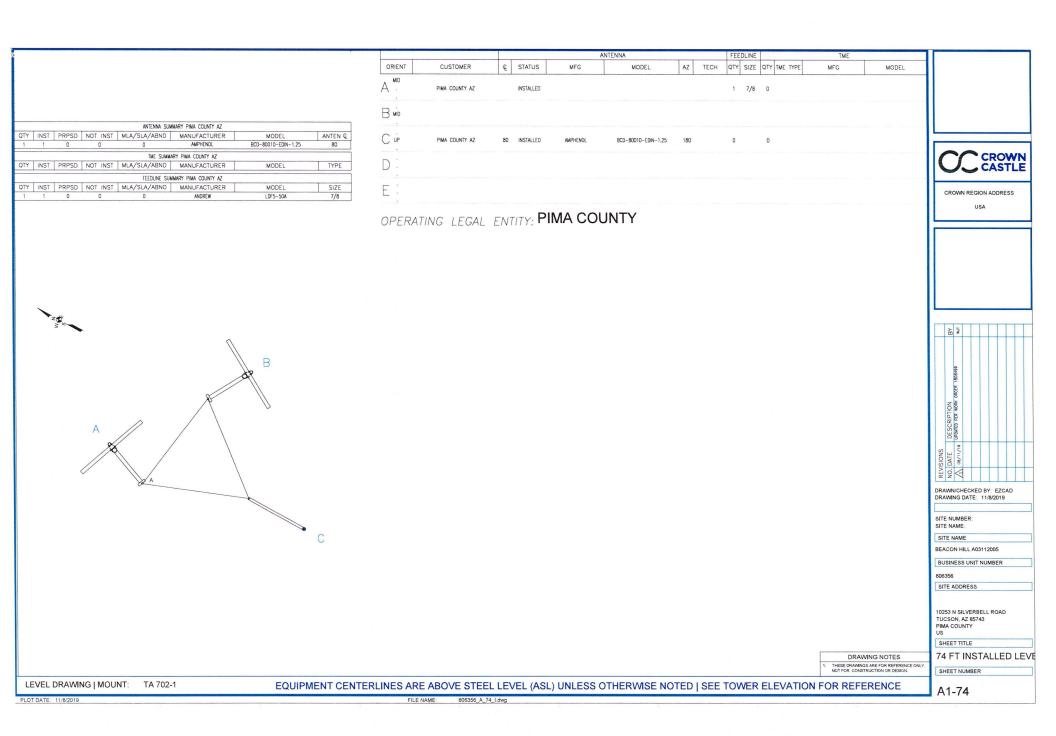
PLOT DATE: 9/23/2019

FILE NAME: 806356_A_57_P.dwg

SHEET NUMBER

10253 N SILVERBELL ROAD TUCSON, AZ 85743 PIMA COUNTY US

57 FT PROPOSED LEV

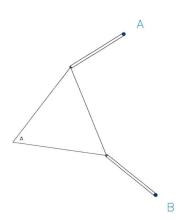


| ocuSign Em | velope ID: 24 | A5FEB3-C135-41 | 18E-8119-82C5E4F17/ | ngo Antenna Sum | MARY PIMA COUNTY AZ | | |
|------------|---------------|----------------|---------------------|-----------------|----------------------|---------------------|----------|
| QTY | INST | PRPSD | NOT INST | MLA/SLA/ABND | MANUFACTURER | MODEL | ANTEN € |
| 2 | 2 | 0 | 0 | 0 | AMPHENOL | BCD-80010-EDIN-1.25 | 105 |
| | | | | TME SUMM/ | ARY PIMA COUNTY AZ | | |
| QTY | INST | PRPSD | NOT INST | MLA/SLA/ABND | MANUFACTURER | MODEL | TYPE |
| 1 | 1 | 0 | 0 | 0 | CLEARWIRE | CW JNCTNBOX | JNCTNBOX |
| | | | | FEEDLINE SUN | IMARY PIMA COUNTY AZ | | |
| QTY | INST | PRPSD | NOT INST | MLA/SLA/ABND | MANUFACTURER | MODEL | SIZE |
| 2 | 2 | 0 | 0 | 0 | ANDREW | LDF5-50A | 7/8 |

| | | | | | ANTENNA | | | FEE | DLINE | | | TME | |
|--------|----------------|-----|-----------|----------|---------------------|-----|------|-----|-------|-----|----------|-----------|-------------|
| ORIENT | CUSTOMER | Ę. | STATUS | MFG | MODEL | AZ | TECH | QTY | SIZE | QTY | TME TYPE | MFG | MODEL |
| Δ iP | PIMA COUNTY AZ | 105 | INSTALLED | AMPHENOL | BCD-B0010-EDIN-1.25 | 120 | | 1 | 7/8 | 1 | JNCTNBOX | CLEARWIRE | CW JNCTNBOX |
| B ip | PIMA COUNTY AZ | 105 | INSTALLED | AMPHENOL | BCD-80010-EDIN-1.25 | 190 | | 1 | 7/8 | 0 | | | |

OPERATING LEGAL ENTITY: PIMA COUNTY





DRAWN/CHECKED BY: EZCAD DRAWING DATE: 9/20/2019 SITE NUMBER: SITE NAME: SITE NAME BEACON HILL A03112005 BUSINESS UNIT NUMBER 806356 SITE ADDRESS 10253 N SILVERBELL ROAD TUCSON, AZ 85743 PIMA COUNTY US

CROWN

CROWN REGION ADDRESS USA

DRAWING NOTES THESE DRAWINGS ARE FOR REFERENCE ONLY NOT FOR CONSTRUCTION OR DESIGN.

SHEET NUMBER

98 FT INSTALLED LEVE

A1-98

SHEET TITLE

LEVEL DRAWING | MOUNT: SO 306-1

EQUIPMENT CENTERLINES ARE ABOVE STEEL LEVEL (ASL) UNLESS OTHERWISE NOTED | SEE TOWER ELEVATION FOR REFERENCE

PLOT DATE: 9/23/2019

FILE NAME:

806356_A_98_I.dwg



Certificate Of Completion

Envelope Id: 24A5FEB3C135418E811982C5E4F17A90

Subject: BU-806356_PLIC-303939_App-504528_West_BEACON HILL A03112005_Pima County AZ Beacon

BusinessUnit: 806356 License: 303939 Area: WTA

ApplicationId: 504528

District: PHX Source Envelope: Document Pages: 16 Certificate Pages: 4

Signatures: 2

Initials: 0

AutoNav: Enabled

Envelopeld Stamping: Enabled

Time Zone: (UTC-05:00) Eastern Time (US & Canada)

Envelope Originator:

Status: Completed

Lorraine Connors at Crown Castle

2000 Corporate Drive Canonsburg, PA 15317 Lori.Connors@crowncastle.com IP Address: 64.213.130.241

Record Tracking

Status: Original

11/11/2019 11:24:12 AM

Holder: Lorraine Connors at Crown Castle Lori.Connors@crowncastle.com

Location: DocuSign

Signer Events

Dolphus Gilchrist chuck.gilchrist@motorolasolutions.com Security Level: Email, Account Authentication

(None)

Signature

Completed

Using IP Address: 72.201.67.44

Timestamp

Sent: 11/13/2019 1:25:28 PM Viewed: 12/4/2019 12:57:40 AM Signed: 12/4/2019 12:57:58 AM

Electronic Record and Signature Disclosure:

Accepted: 12/4/2019 12:58:47 AM ID: 999e9ab1-ea3f-400f-a453-1ee48b547dd5

Dolphus Gilchrist

chuck.gilchrist@motorolasolutions.com PM

Security Level: Email, Account Authentication

(None)

Signature Adoption: Pre-selected Style Using IP Address: 72,201,67.44

Sent: 12/4/2019 12:58:00 AM Viewed: 12/4/2019 12:58:47 AM Signed: 12/4/2019 1:05:03 AM

Electronic Record and Signature Disclosure:

Accepted: 12/4/2019 12:58:47 AM ID: 999e9ab1-ea3f-400f-a453-1ee48b547dd5

Christine Morgan at Crown Castle christine.morgan@crowncastle.com Manager, Contract Development Crown Castle International Corp. Signing Group: Crown Manager, Contract

Development

Security Level: Email, Account Authentication

(None)

Electronic Record and Signature Disclosure:

Not Offered via DocuSign

Signature Adoption: Pre-selected Style Using IP Address: 162.254.108.200

Sent: 12/4/2019 1:05:41 AM Viewed: 12/4/2019 7:04:15 AM Signed: 12/4/2019 7:05:06 AM

In Person Signer Events

Signature

Timestamp

Editor Delivery Events

Status

Timestamp

Agent Delivery Events

Status

Timestamp

Agent Delivery Events

Chuck Gilchrist chuck.gilchrist@motorolasolutions.com Security Level: Email, Account Authentication (None)

Status

VIEWED

Using IP Address: 140.101.95.252

Timestamp

Sent: 11/11/2019 11:27:23 AM Viewed: 11/13/2019 1:23:41 PM Completed: 11/13/2019 1:25:28 PM

Electronic Record and Signature Disclosure:

Accepted: 11/13/2019 1:23:41 PM ID: e4033a37-012f-4bd4-8452-3a21fb67076b

Intermediary Delivery Events

Status

Timestamp

Certified Delivery Events

Status

Timestamp

Carbon Copy Events

Status

Timestamp

Meredith Norris

Meredith.Norris@crowncastle.com
Crown Castle International Corp.
Security Level: Email, Account Authentication (None)

COPIED

Sent: 11/11/2019 11:27:22 AM

Electronic Record and Signature Disclosure: Not Offered via DocuSign

Witness Events

Signature

Timestamp

Notary Events

Signature

Timestamp

Envelope Summary Events

Status

Timestamps

Envelope Sent
Certified Delivered
Signing Complete
Completed

Hashed/Encrypted Security Checked Security Checked Security Checked 12/4/2019 1:05:43 AM 12/4/2019 7:04:15 AM 12/4/2019 7:05:06 AM 12/4/2019 7:05:06 AM

Payment Events

Status

Timestamps

Electronic Record and Signature Disclosure

ELECTRONIC RECORD AND SIGNATURE DISCLOSURE

In order to provide more efficient and faster service, Crown Castle ("we", "us" or "company") is pleased to announce the use of DocuSign, Inc. ("DocuSign") electronic signing system. The terms for providing such documents for execution and various other documents and records to you electronically through DocuSign are set forth below. Please read the information below carefully and if you can satisfactorily access this information electronically and agree to these terms, please confirm your agreement by clicking the "I agree" button at the bottom of this document. **Getting paper copies**

At any time, you may request from us a paper copy of any document for execution or other document or record provided or made available electronically to you by us. You will be able to download and print documents we send to you through the DocuSign system during and immediately after each signing session and, if you elect to create a DocuSign signer account, you may access them for a limited period of time thereafter. To request paper copies of documents previously provided by us to you electronically, send an e-mail to esignature@CrownCastle.com, requesting the subject paper copies and stating your e-mail address, name, US Postal address and telephone number.

Withdrawing your consent to receive and/or execute documents electronically

If you elect to receive documents for execution and various other documents and records from us electronically, you may at any time change your mind and tell us that thereafter you want to receive such documents only in paper format. To withdraw your consent to electronic delivery and execution of documents, use the DocuSign 'Withdraw Consent' form on the signing page of a DocuSign envelope, instead of signing it. Thereafter, you will no longer be able to use the DocuSign system to electronically receive and execute documents or other records from us. You may also send an e-mail to esignature@CrownCastle.com stating that you are withdrawing your consent to electronic delivery and execution of documents through the DocuSign system and stating your e-mail address, name, US Postal Address, and telephone number.

Consequences of withdrawing consent to receive and/or execute documents electronically If you elect to receive documents for execution and various other documents and other records only in paper format, it will slow the speed at which we can complete the subject transactions because of the increased delivery time. Documents for execution, and other documents and records may be sent to you electronically Unless you tell us otherwise in accordance with the procedures described herein, we may provide documents for execution, and other documents and records electronically to you through the DocuSign system during the course of our relationship with you. To reduce the chance of you inadvertently not receiving any document for execution or other document or record, we prefer to provide all documents for execution, and other documents and records by the same method and to the same address that you have given us. If you do not agree with this process, please let us know as described below.

How to contact Crown Castle

You may contact us to let us know of any changes related to contacting you electronically, to request paper copies of documents for execution and other documents and records from us, and to withdraw your prior consent to receive documents for execution and other documents and records electronically as follows:

To contact us by phone call: 724-416-2000
To contact us by email, send messages to: esignature@CrownCastle.com
To contact us by paper mail, send correspondence to
Crown Castle
2000 Corporate Drive
Canonsburg, PA 15317

To advise Crown Castle and DocuSign of your new e-mail address

To let us know of a change to the e-mail address where we should send documents for execution and other documents and records to you, you must send an email message to esignature@CrownCastle.com and state your previous e-mail address and your new e-mail address.

In addition, you must notify DocuSign, Inc. to arrange for your new email address to be reflected in your DocuSign account by following the process for changing e-mail in the DocuSign system.

Required hardware and software

| Browsers: | Internet Explorer® 11 (Windows only); Windows Edge Current Version; Mozilla Firefox Current Version; Safari™ (Mac OS only) 6.2 or above; Google Chrome Current Version; Note : Prerelease (e.g., beta) versions of operating systems and browsers are not supported. |
|-----------------------|---|
| Mobile Signing: | Apple iOS 7.0 or above; Android 4.0 or above |
| PDF Reader: | Acrobat® Reader or similar software may be required to view and print PDF files |
| Screen Resolution: | 1024 x 768 |

| Enabled | |
|-----------|---------------------------|
| Security | Allow per session cookies |
| Settings: | |
| | |

These minimum requirements are subject to change. If these requirements change, you will be asked to re-accept the disclosure. Pre-release (e.g. beta) versions of operating systems and browsers are not supported.

Acknowledging your access and consent to receive documents electronically

Please confirm that you were able to access this disclosure electronically (which is similar to the manner in which we will deliver documents for execution and other documents and records) and that you were able to print this disclosure on paper or electronically save it for your future reference and access or that you were able to e-mail this disclosure to an address where you will be able to print it on paper or save it for your future reference and access. Further, if you consent to receiving documents for execution and other documents and records in electronic format on the terms described above, please let us know by clicking the "I agree" button below.

By checking the 'I agree' box, I confirm that:

- · You can access and read this Electronic Record and Signature Disclosure; and
- As a recipient, you can read, electronically sign and act upon this message, and you agree not to forward it
 or any other DocuSign e-mail communications. In the event another party needs to be added to the
 DocuSign communication, you must make a request to the e-mail originator.